Prediction Evaluation of Gene Ontology Using Support Vector Machine

Y Mohana Roopa¹, B Bhasker Reddy², K. Sree Latha³, M Ramesh Babu⁴

¹Department of Computer Science and Engineering Institute of Aeronautical Engineering Hyderabad, India ymohanaroopa@gmail.com ²Department of Electronics and Communication Engineering St.Peter's Engineering College, Hyderabad, India bhaskar.reddy876@gmail.com ³Department of Electrical and Electronics Engineering St.Peter's Engineering College, Hyderabad, India latha.dharani@gmail.com ⁴Department of Artifitial Intellegence and Analytics Cognizant Technology Solutions Hyderabad,India ramesh010777@gmail.com

Abstract— The present state of sequenced programs requires the assignment of gene product functions in a timely, accurate and trustworthy manner. Many approaches to large-scale label designs have been developed. On the other hand, these approaches can only be used on a limited number of sub-sets. Their conclusions are not formalized. On the other hand, such approaches can only be used on a limited number of subsets, as their conclusions are not standardized. Annotation was supplied using Gene Ontology (GO) or categorization of valid or incorrect prediction using Support Vector Machines (SVM). A large database was used to assess the system's overall effectiveness. Reliability prediction was cross-validated organization by organization, yielding an average accuracy of 74% of all test cycles and 80%. The verification results revealed that the predictive efficacy was not dependent on the micro-organism because it could duplicate the high-quality automatic manual annotation. We used our trained categorization method to annotate Xenopuslaevis sequences, and greater than half of the known expressed genome was functionally annotated. We gave more than double the number of contigs with excellent annotations of high brightness compared to the already accessible annotations, and we also allocated a confidence score to each anticipated Gene Ontology (GO).

Keywords- Machine Learning (ML), Function assignments; Gene Ontology; Support Vector Machines (SVM)

I. INTRODUCTION

The number of sequence data has increased exponentially as a result of ongoing genome sequence & subsequent breakthroughs with cDNA sequencing projects [1]. As a result, there was a greater need to learn about sequences' biological role. The first step in deciphering a sequence's biological significance is to annotate it [2]. Nonetheless, their growing average distance among these two quantities from sequencing information accessible and other moments required in empirical characterization necessitates the addition of functional computing predictions to manual curation [3 & 4].

The automatic approach is further complicated by the present annotation, which is authored in a rich, non-formalized language. We solved this challenge using a Gene Ontology (GO) regulated vocabulary [5]. Undescribed cDNA genomes were assigned atomic activity Gene Ontology keywords, & each prediction was given a probability level. Finally, the cDNA sequences were compared to GO-mapped suppliers of enzymes, & its homologs' GO words were retrieved [6].

These GO keywords were matched to the GO annotation of the question sequence during the training stage & labeled accordingly. To identify whether the retrieved GO keywords were relevant to the cDNA sequences or not, and used Support Vectors Machines (SVMs) [11]as the machine training approach. In addition, we employed several detailed features to identify the business. Gene Conventional database search can now be replaced by GO-related regards for looking to the International Journal on Recent and Innovation Trends in Computing and Communication ISSN: 2321-8169 Volume: 11 Issue: 5s DOI: https://doi.org/10.17762/ijritcc.v11i5s.7113 Article Received: 22 March 2023 Revised: 16 May 2023 Accepted: 29 May 2023

growing amount of GO-mapped sequenced resources. GenBank, for example, is one of these resources.

The number of votes, or the amount of SVMs that correctly projected a specific GO word, was used to assign confidence levels to the projected GO terms. For 74% of the test sequences, it attained an accuracy of 80%. We used our annotating method to anticipate the activity of Xenopuslaevis, a well-studied development biology modeling organism. There is a desire for a high-quality annotation because several scientists are currently focused on the operational genetics of the species. As a result, the proposed method aids in increasing the annotation's quality and range. This research projected biological purpose in 17,804 amplicon elements from Drosophila primarily intended, with greater over half of them generating annotations with highreliability levels.

II. MATERIALS AND METHODS

Machine Learning Technology is defined as a subdivision of Artificial Intelligence technology that paves the path for computers to learn from experience without any programming. It imitates humans in learning things, but eventually, delivers tasks with high accuracy than the humans. The classifiers must describe feature numbers for many examples and a class label for every one of them. This discovers constructions with characteristics from business-trained models and attempts to classify them accordingly to their category names. Following training, the method provides class labels to fresh examples based on which class they most closely resemble. An SVM classifier was trained using a GO-annotated cDNA sequence (Refer to Figure 1). The nucleotide sequences were compared to GO-mapped protein databases, with significant hits yielding GO annotations. Because GO keywords are provided only if the annotator is extremely sure, manual annotation tends to be cautious and sparse. As a result of a weak meaning of the false negative, a GO word might be overlooked. To alleviate these severe issues, Remarks about sourdough but also flies include the "unidentified twisted activity" word for sequences with

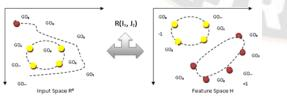


Figure 1: The training sequences with known function

unidentified additional functionalities. Figure 2 represents the proposed model for the prediction for evaluating the gene ontology in the context of Machine Learning (ML) model. These ML model aids in the rigorous training of the model to provide accurate results on prediction and classification according to the application requirement.

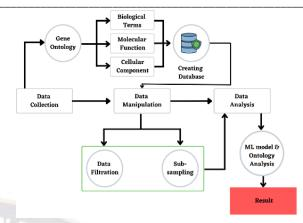


Figure 2: Proposed Model for Prediction Evaluation of Gene Ontology

Table 1: Datasets for learning but instead testing

Organisms	No. of	cDNA	No. of	Class distribution	
	cDNA'	with MF	cDNA/	Percenta	Percent
	s	GO	GO	ge (-)	age (+)
Rabbit	907	896	11.45	35.45	76.45
Dog	1056	1034	35.78	24.97	55.6
Bird	6025	5705	27.46	37.25	48.9
Fish	1001	1084	31.15	28.05	75.17
Rat	1730	1702	19.54	30.2	65.47
Bacillus	2578	2123	10.31	24.48	59.34
Yeast	3468	3057	12.58	36.12	80.21
Plasmodium	217	208	27.84	22.94	61.86
Caterpillar	835	839	34.48	38.14	53.14

III. RESULTS AND DISCUSSIONS

Dividing the database over 99 equivalent sections aids in building together with several classifications. The sample of the dataset is represented in Table 1. It's worth noting that 96 of the 99 subgroups had information from one creature, whereas the other three included data from 2 species. They later used those groups to create 99 classifiers. The classifier is learned from varied information regions, either on mainly manual annotation, primarily automatic analysis, or both because the testing sets were constructed organism-by-organism. This research used cross-validation to improve the model's selection parameters for each classification. 13 testing groups were created, each matching a different organism, using the same 856,632 samples GO keywords to assess the classifier's accuracy. Researchers performed using the organism-by-organism bridge technique to test overall prognosis performance from over 98 classifications. Researchers served every predictor variable as estimations, excluding those corresponding to this same taxonomy across any entity. This research enabled to replicate the annotation of a new creature using this method. First, confirm that you have the correct template for your paper size. This template has been tailored for output on the US-letter paper size. If you are using A4-sized paper, please close this template and download the file for A4 paper format called "CPS A4 format".

IV. MULTIPLE CLASSIFICATIONS

Before you begin to format your paper, first write and save the content as a separate text file. Keep your text and graphic files separate until after the text has been formatted and styled. Do not use hard tabs, and limit use of hard returns to only one return at the end of a paragraph. Do not add any kind of pagination anywhere in the paper. This research aims to enhance the precision and acquire confidence levels for the projected GO keywords, even though a few of the classifiers had already attained a high level of accuracy. In this research, the committee technique integrates an estimate of many classifiers to do this. Voting was cast if a classification correctly identified the specific GO word. All the classifiers' votes were tallied, and a final score was calculated. If no one voted for a GO word to be accurate, it was given using the term "lying" However, an average amount of classes received served as a gauge such as reliability. Figure 3 demonstrates the relationship between precision and accuracy and the number of votes. We were capable of obtaining 43 % precision and 59 % accuracy if you produced forecasts using the least one vote. When the severity was increased to 25 votes, a Gene Ontology phrase was required to obtain at least 25 classes to be classified as accurate, resulting in the accuracy of 84% and precision of 75%. This research achieved 91% of timing accuracy& 71 % reliability at a threshold value of 74 votes. A trimmed point number of 94 class resulted in 67% accuracy but 100% consistency accuracy. At 20 votes, there will be a problem in the accuracy. For stringencies of more than 30 votes, however, it fell marginally. This was owing to an increase in the proportion of false negatives. The relationship between accuracy and the number of votes was employed to calibrate the confidence levels assigned to fresh forecasts.

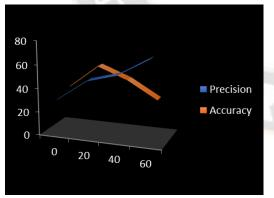



Figure 3: Reliability

They evaluated its sensitivities & erroneous positive rates for each threshold worth of business votes to generate a graphical depiction of the Transmitter Performance Characteristics (see Figure 4). This figure is a fact because it illustrates the classifying efficiency of diverse species, such as prokaryotes and individual chromosomes.

like eukaryotes. Multicellular eukaryotes were comparable, indicating that our method's efficiency was organismindependent. We compared predicting accuracy for GO keywords tagged with the evidentiary codes IEA and non-IEA. With such translocation sequencing, they used the approach to identify meaningful Gene Ontology keywords. With an average of 12.16 GO keywords per sequence, we predicted the functionality for 17,804 sequences. 23.4 % of all GO keywords were expected with fewer than 50% confidence levels. 51.5 % had a confident value from 50% to 80% every time. In contrast, the remainder 25% of the total had a forecasted level conviction of more than Eighty percent. The research has anticipated 55,994 Gene Ontology words across 9,510 translocation sequencing having a mean value of 5.88 GO words each sequence to use 80% of the time severity.



The proposed system linked the projected GO keywords to the same highest degree, i.e., categorical and expert-level words from biological biology functioning can compare ontologies with great operational richness and produced chromosomes among species. Specific chemical structures processes GO thin nodes are from the molecular function ontology's second layer. Geographical dispersion with GO at upper geographical levels keywords in Venous, fly, yeast, & mouse is examined (Figure 5). It's worth noting that several of the phrases at a higher level have many routes. They were linked to two or more higher-level networks, resulting in a cumulative sum of higher-level vertices exceeding 100%.

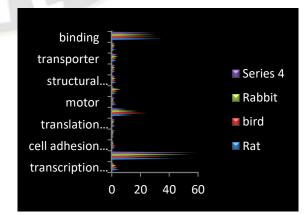


Figure 5: Comparison of GO slims

This research introduces an automated annotation method in this study that can handle the growing volume of biological sequencing data. The proposed approach effectively integrates Gene Ontology's continuing work and accessibility patterns translated to any GO term sophisticated artificial intelligence technique. Furthermore, because these GO items were labeled with their source, company GO-mapped datasets include annotation expressed in the regulated vocabulary and measurement of dependability. Moreover, GO words are hierarchically structured, allowing someone to make two different uses of the data:

i) The tier inner a tree is employed as the classifying characteristic to differentiate cheap from top-level captions throughout the studying process, and

ii) The hierarchy framework enables someone to stretch whacks besides escalating but also descending inside one limited. Be able to resolve changes in degrees of annotations caused by differences in specialists.

Notes from us method use many feature pairings to achieve functional transitivity: The type of characteristics we use might support the fact that Studying using SVMs with predictions was independent of the biology itself equivalent such as hand in. Calculated subgroups and overlap proportionately to prevent biases caused by the complexity of an organism and the possibly associated intricacy of its sequences. We may use the committee technique to enhance prediction quality and give confidence levels to new forecasts in a straightforward method. Whether manually or automatically annotated, the accuracy of business training information has little effect on the accuracy of our classifier. The outcomes of classifiers depending on automatic annotating and classifiers depending on human annotations for personally marked testing sets are comparable. The model establishes consistency with existing descriptions from automated annotating due to the total classifiers' output. This output is the less complicated aspect of the task, demonstrating the system's effectiveness

Furthermore, the approach replicates the annotation of datasets that have only been individually annotated. However, the memory outcomes for these databases are poor. Versus 60.6%, 47.4% recollection without 75 each value expressed achieved accuracy. Memory in a precisely similar way to accuracy for entire business series of assessments annotating by hand is generally time-consuming. Restrictive considering overall lack of, resulting in strict genuine favorable classifications, while tagged patterns might accure more data.

This order of these repetitions, on the other hand, was not adequately annotated. The TIGR Drosophila genome sequencing was annotated using the strategy. In comparison with all presently accessible Gene Ontology annotations, they were enabled can annotate 50.5 percent of overall contig regions & assign a confidence rating for every forecast, giving almost three times that number of sequences. However, extending annotation to new organisms such as Xenopus was critical. We were able to make estimates during the 50.5percent total number available for Drosophila genomic sequencing. This compares significantly to the appropriate resources, which had 53% good annotation for business sequences, and is superior to the organism-specific datasets. Increasing the quality and amount of annotation in existing datasets goes hand in hand with expanding the broad range of potential computer intelligence applications techniques to include new species. Like the in the approach, maybe like such as supplement company technique without data through several sources' resources, along with example domains and the polypeptide families datasets.

V. CONCLUSIONS

In this research, an automatic tagging method to identify operational GO keywords for the unidentified genome is devised. To categorize valid and wrong GO phrases, we employed a well-established SVM approach. The proposed process is benefited from a wide range of possible operational inferential parameters and a large amount of information in learning and validation. The committee structure is used in the system allowed us to give confidence ratings in a straightforward method. The proposed approach was stable, independently of the creature, therefore accurately replicated excellent elevated annotating in the handbook. Whenever used, a technique of Drosophila has either assembly sequencing.

REFERENCES

- G. Eason, B. Noble, and I. N. Sneddon, "On certain integrals of Lipschitz-Hankel type involving products of Bessel functions," Phil. Trans. Roy. Soc. London, vol. A247, pp. 529–551, April 1955. (references)
- [2] J. Clerk Maxwell, A Treatise on Electricity and Magnetism, 3rd ed., vol. 2. Oxford: Clarendon, 1892, pp.68–73.
- [3] I. S. Jacobs and C. P. Bean, "Fine particles, thin films and exchange anisotropy," in Magnetism, vol. III, G. T. Rado and H. Suhl, Eds. New York: Academic, 1963, pp. 271–350.
- Jajam, N. ., & Challa, N. P. . (2023). Customer Churn Detection for insurance data using Blended Logistic Regression Decision Tree Algorithm (BLRDT). International Journal of Intelligent Systems and Applications in Engineering, 11(1s), 72–83. Retrieved from

https://ijisae.org/index.php/IJISAE/article/view/2479.

- [5] K. Elissa, "Title of paper if known," unpublished.
- [6] R. Nicole, "Title of paper with only first word capitalized," J. Name Stand. Abbrev., in press.
- [7] Kevin Harris, Lee Green, Juan González, Juan Garciam, Carlos Rodríguez. Automated Content Generation for Personalized Learning using Machine Learning. Kuwait Journal of Machine

International Journal on Recent and Innovation Trends in Computing and Communication ISSN: 2321-8169 Volume: 11 Issue: 5s DOI: https://doi.org/10.17762/ijritcc.v11i5s.7113 Article Received: 22 March 2023 Revised: 16 May 2023 Accepted: 29 May 2023

Learning, 2(2).Retrieved from http://kuwaitjournals.com/index.php/kjml/article/view/180. Y. Yorozu, M. Hirano, K. Oka, and Y. Tagawa, "Electron [8] spectroscopy studies on magneto-optical media and plastic substrate interface," IEEE Transl. J. Magn. Japan, vol. 2, pp. 740-741, August 1987 [Digests 9th Annual Conf. Magnetics Japan, p. 301, 1982]. [9] M. Young, The Technical Writer's Handbook. Mill Valley, CA: University Science, 1989. [10] Electronic Publication: Digital Object Identifiers (DOIs): Article in a journal: [11] D. Kornack and P. Rakic, "Cell Proliferation without Neurogenesis in Adult Primate Neocortex," Science, vol. 294, Dec. 2001, pp. 2127-2130, doi:10.1126/science.1065467. [12] Chang Lee, Deep Learning for Speech Recognition in Intelligent Assistants , Machine Learning Applications Conference Proceedings, Vol 1 2021. Article in a conference proceedings: [13] H. Goto, Y. Hasegawa, and M. Tanaka, "Efficient Scheduling Focusing on the Duality of MPL Representatives," Proc. IEEE Symp. Computational Intelligence in Scheduling (SCIS 07), IEEE Press, Dec. 2007, pp. 57-64, doi:10.1109/SCIS.2007.357670. [14] Goar, D. V. . (2021). Biometric Image Analysis in Enhancing Security Based on Cloud IOT Module in Classification Using Deep Learning- Techniques. Research Journal of Computer Systems and Engineering, 2(1), 01:05. Retrieved from https://technicaljournals.org/RJCSE/index.php/journal/article/vi ew/9. [15] Kshirsagar, P. R., Yadav, R. K., Patil, N. N., & Makarand L, M. (2022). Intrusion Detection System Attack Detection and Classification Model with Feed-Forward LSTM Gate in Conventional Dataset. Machine Learning Applications in Engineering Education and Management, 2(1), 20–29. Retrieved from http://yashikajournals.com/index.php/mlaeem/article/view/21. [16] Y. MohanaRoopa,et.al," Estimation of Spacecraft Telemetry Faults using SVM &K-Means MachineLearning Algorithms: TELEMATIQUE,, ISSN: 1856-4194 (Online), Volume 21 Issue 1, 2022, Page No2035 - 2044